







Royal Naval Amateur Radio Society



# < CONTENTS >

RNARS Officers & Committee		2
Subscriptions Information		3
Chairman's Chat	David 2E0GLL	4
Membership Matters	Marc Litchman/Joe Kirk	5
It's What Keeps You Involved	Steve Legg	6
Diverse Reports		7
Play Before You Buy (DMR)	Ed	11
Sea Story	Eric Bray	12
Investigations On A Galvanoscope	Jürgen Timke	18
Branch News - In Brief	RN/RM	23
D Day 75	Veterans Remembered	24
In The News	Various Reports	28
SDR Radio	Amateur News	31
The Very Peculiar World of Amateur Radio Neil Meads - BBC		32
Books Corner		33
Falklands Journal Pt 2	Dr Stephen Palmer	34
What is Satellite Radio?	Jeremy Laukkonen	40
Amateur Satellite Update	ukamsat.files	42
RNARS Nets	Mick Puttick G3LIK	43
RNARS Commodities/Order Form	Doug Bowen G0MIU	44/45
RAFARS and Signals ARS Nets		46

#### Front Cover:

HMS Lowestoft was a Rothesay or Type 12 class anti-submarine frigate launched in June 1960, commissioned September 1961. She was reconstructed in the late 1960s to largely the same pattern as the third group of Leander frigates, with new radar, fire control, and a hangar with landing pad for a Wasp helicopter for longer range, anti submarine, engagement. In the late 1970s. It was converted as the prototype towed array frigate for the Royal Navy, but retained its full armament. *Lowestoft* was sunk as a target on 8 June 1986 by HMS Conqueror using a Tigerfish torpedo. She was the last Royal Naval target to be sunk still showing her pennant number.

# **RNARS Officers & Committee**







www.rnars.org.uk				
RNARS Officers & Committee				
Patron	Admiral Sir Philip Jones KCB			
President	Commodore Paul Sutermeister DL RN			
Chairman	David Firth 2EØGLL	chair-RNARS@mail.com 02392 553744		
Hon Vice Pres' & Net Lists	Mick Puttick G3LlK 21 Sandyfield Crescent, Cowplain PO8 8SQ	mick_g3lik@ntlworld.com 02392 255880		
Treasurer	Adrian Mori 2EØJVM 33 Valerian Road, Southampton SO30 0GR	ade.mori64@gmail.com		
Gen Sec & Website	Joe Kirk G3ZDF 111 Stockbridge Road Chichester PO19 8QR	g3zdf@btinternet.com 01243 536586		
Membership	Marc Litchman GØTOC	membership@rnars.info		
Sec	26 Oak Tree Close, Loughton, IG10 2RE	020 85021645		
Committee	Wally Walker, Doug Bowen, Steve Legg, N	Aartin Longbottom		
Ex-Officio	WO1 'Ronnie' Knight	HMS Collingwood		
	RNARS Managers			
NL Editor	Vacant			
Commodities & Postal NL	Doug Bowen GØMIU 14 Braemar Road, Gosport, PO13 0YA	Order form at rear for contact info		
HQ Shack Manager	Steve Legg M6WVV			
Awards	Ian Pitkin G4KJD Clover Cottage, Kenny Ashill, TA19 9NH Sid Will GM4SID 53 Bishop Forbes Crs,	thecloverpress@yahoo.com		
Call list	Aberdeen, AB21 0TW	gm4sid@outlook.com		
	RNARS Overseas Representa	atives		
Australia	Vacant			
Canada	Vacant			
USA	Bill Cridland WA1HMW 57 Pinewood Roa	d, Bolton, Mass, 01740, USA		
	QSL Managers			
UK	Marc Litchman GØTOC 26 Oak Tree Close, Loughton, Essex, IG10 2RE			
Australia	Vacant			
Germany	MF Runde DLØMF			
New Zeeland Nigel Hardy ZL2TX, PO Box 15078, Otaki Railway, Otaki, 5542, New Zealand				
QSL Card Print	QSL Card Print UX5UO – Website: www.QRZ.com			

The expression of views within this newsletter do not necessarily represent the views of of the RNARS. The RNARS is an affiliated members of the RSGB.

Copyright © Royal Naval Amateur Radio Society, All rights reserved.

# SUBSCRIPTIONS INFORMATION

### Special Notice Regarding Your Subscription

As much as we would like you to continue being a member of the Society, all subscriptions fall due on April the first. If you have not paid your annual subscription within one month of the due date your membership will lapse. This is unfortunate.

Those members who use automatic banking facilities with dates other than 31st of March or April 1st, please contact your bank to change the date of your subscription payment. In this way you are helping to reduce the workload for our Secretaries and Treasurer. Thank you.

#### Subscriptions:

Please ensure your name and RNARS number appears on all transactions. **UK**: £15 or £5 per year **due on the first of April** to be sent to the Membership Secretary. Cheques and postal orders to be made payable to "*Royal Naval Amateur Radio Society*"; bankers orders are available from the treasurer. Subscriptions can also be made via **PayPal** through the RNARS website. Click on the *How to Join* page: <u>www.rnars.org.uk</u>.

**Overseas members**: Subscriptions via PayPal is preferred, see above for details.

**Newsletter by e-mail:** If you receive email Newsletters your annual subs are reduced to £5. Contact the Secretary for details.

The society banks with Lloyds 272 London Road, Waterlooville, PO7 7HN. Sort code: 30 99 20 - Account number: 00022643 -IBAN: GB92 LOYD 3099 2000 0226 43 & BIC: LOYDGB21271.

**GDPR:** Your details will be held on the society's database by the Membership Secretary. The committee requires your permission with regards to the release of your personal information held on the database to be used only by the Society.

The RNARS is grateful to Phil MØVSE and Wayne G6NGV Taylor of **Shine Systems** for hosting our web site free of charge: <u>www.rnars.org.uk</u>

#### A gentle reminder to everyone:

When the subscriptions changed to £15, it would appear that a few members may have not changed their annual subscriptions from the old £10 when the change came into effect. Can you please check your payment arrangements and update them to the current subscription of £15. **Thank you.** 

# **CHAIRMAN'S CHAT**



David Firth 2E0GLL@mail.com

It seems like yesterday that we were gently cruising along with the domestic niceties of putting up the decorations and fetching the turkey crown from the local butcher. It has all come and gone! Tomorrow will be our first opening of the shack in Collingwood for 2019, and so we'll pick up the threads and get going again. In spite of the grey dank days of winter there have been encouraging signs of a stirring of activities with different people doing different things in radio, popping up all over the place like brightly coloured crocuses peeking up out of the snow. Satellite comms one minute, DMR the next, then Steve (M6WVV) popped up in RadioUser demonstrating his radio beanie hat extraordinaire! Not forgetting the die-hards glued to the HF and doing the seemingly impossible by plucking QSOs out of the ether. While other unrepentant 'radionistas' went up onto the local hill for a coast-wide rag-chew on 2m and 70cms. Well done to you all!

At the time of writing I can tell you that the DMR repeater at the HQ shack is all but squared away ready for the NoV to arrive. On Tuesday 22nd of January the system was boxed-up in a 19" wall cabinet and fitted on to the back wall of the shack. A hearty well done to Ian Hutchinson and Martin Longbottom for their efforts in doing this. More details later when the installation phase of this project is over.

The Harwell Rally held on the 10th of February seems to have been well attended in spite of the bad weather conditions for travelling, providing a nice winter break from the confines of the QTH for our members who attended, and keeping alive their interests in the hobby. The next rally in the deep south will be the Kempton Park rally on 14th April.

I am pleased to observe that the HQ shack has been quite busy of late with members, both new and old, getting involved in becoming savvy with our latest project and 'codeplugging' their new acquisitions. Lots of discussions...

Best wishes to you all, David

# **MEMBERSHIP MATTERS**

A very warm welcome to our new members, and to re-joining members.

New Members		
Daren Burkill	SWL	5056
Derek Sinclaire	SWL	5057
Tuomas Talka	OH5JJL	5058
Alexander KRIZ	OE6FTE	5059
Stella Nye	G0EKP	5060
Re-joiners		
Bernard Ager	M6BRZ	4917
Changes		
Resigned		
Silent Keys		
Roy Wells	GOITS	3191
Des Shepherd	G3LCS	0038
Dick Hilton	G4WZI	0483



April, 1961

# IT'S WHAT KEEPS YOU INVOLVED

#### Steve Legg

There has never been a better time to get into the hobby of Radio than now (Amateur or otherwise). Why? Interest in the hobby is high, the variety of modes and equipment is vast, whatever your interest, situation, ability or location, access into the hobby is supported. So many people get wound up when you mention network radios that I have now taken to operating mine underground (DISGUISED AS SANTA)!



Locally, with the expanse of Hams and 11m enthusiasts of all ages and experience, from operators in WW2 to newcomers entering the hobby just this month. VHF/UHF, HF, Satellite, digital (voice and data), CW and VOIP modes, and more, open to all using your old smart phone or a new all singing digital wonder costing many bucks!!!!

Whatever you use the important factor in all of this is "you" the radio operator. We use what we use because we enjoy the hobby, we enjoy making contacts and sharing in a friendly manner our interests. The likes of Facebook groups such as this one and others have bought more people together, sharing a smile, sharing a laugh or a special moment or gathering. Giving and receiving advice and learning something new every day, it's whatever you want it to be.

Locally we are blessed with enthusiastic radio users who put much time, effort and money into providing radio services for all to share. GB7SO, D-Star and DMR repeater, the new Hubnet link via a 2m repeater in Portsmouth, the amazing GB3IW with its large coverage (about to be relocated), two new repeaters shortly to come on line in Southampton, should be easily accessible to all SRG users, 2m and 70cm coverage, a new DMR repeater to go with the D-Star repeater situated at the RNARS Shack HMS COLLINGWOOD. Digital modes, like them or hate them (The Marmite Modes) have bought many new people into the hobby this year and will continue to do so, more radio users must be good to keep our hobby alive for generations to come, no matter how technology advances. Users with limitations from relocating to smaller properties, moving into sheltered housing of flats can continue to enjoy the hobby without antenna farms and the maintenance involved.

The Magic of the Airwaves are still very much alive. Propagation is on the up, smile and enjoy.

What keeps you involved in the hobby?

Steve

# **DIVERSE REPORTS**

### **RNARS Launches DMR Repeater GB7CO**

### GB7CO IS NOW LIVE!

Following-on from the recent launch of the UK military & veterans talk group (23527) via Brandmeister last year, the RNARS DMR repeater project has begun initial local testing. A positive feature of this installation will be its visibility within the shack and with two LCD displays for system monitoring and user information.



The repeater's profile is outlined below with the callsign of GB7CO and is intended to augment the existing D-Star internet gateway repeater GB7RN in a widening of our digital services to our RN and civilian communities.

Watch this space...

Summary: NoV approved 23/01/19			
c/s: GB7CO	Digital ID: 235272		
<b>Station Data:</b> This is a multi-mode <b>DIGITAL VOICE</b> repeater application.			
Please note this repeater is NOT licensed for ANALOGUE Voice repeat			
This Digital Repeater also has DMR capability cc:3			
Connectivity: BRANDMEISTER			
TX Frequency is: 439.4875MHz Rx Frequency: 430.4875MHz (70cms) Region: <b>SOUTH-EAST ENGLAND</b>			

### RNARS HQ

# **DIVERSE REPORTS**

### Well, Fancy That! RNARS Member spotted in RadioUser



Steve Legg (M6WVV) has been truly tagged wearing this variation on woolly winter hats; seemingly kitted out with a radio, a set of cans (earphones) and also a (boom) mic maybe. A sort of soft option Capt. Scarlet. Spectrum is green!

### Canvey Island Rally

#### Marc Litchman



I attended the South Essex ARS Canvey Island Rally on Sunday, 3rd February 2019, with David Coles M0IDF and John GloverM0JGR both of whom are London Group members and it was Dave who provided transport for us all to and from the venue from Loughton and Chingford, respectively. After being staged for 30+ years at The Paddocks, on Straight Road (A130), the site is now due for re-development so the

relatively newly built. Cornelius Vermuvden School was the venue and it was quite spacious and airy with the majority of vendors being sited in one of the school's sports halls. However, a lack of on-site car-parking was seemingly an issue. Another issue, for me at least, was the size of the tables. I had booked two adjacent tables, for the RNARS and for the LG, but the tables were in fact three school desks pushed together and while about 1.8m in width the lack of depth meant that some of the Society's merchandise could not be displayed. The layout of the tables also meant that we were very close, back-to-back, to the VMARS stand. Dripping aside, the Canvey rally, being the first in the south east each year, is always well attended and this year was no exception. RSGB General Manager Steve Thomas M1ACB was spotted walking the halls and manning the Society's book stall along with some of the regional team. A number of local clubs and the Essex Repeater Group also put on good displays. A small number of members stopped-by to sign the RNARS rally attendance sheet and to purchase a few commodities. Tots of Pussers were also issued to the faithful (as well as Anne from VMARS).

All-in-all an enjoyable day, meeting-up with many amateur radio friends from around Essex, as well as making new associations with RNARS members from across the water (Kent. South London). One new member, Stella G0EKP, (RNARS 5060) was signedup. Stella has been a member of the LG for several years, in fact she is the regular Thursday GB2RN CW op. Those who signed the RNARS attendance sheet:



5047,	David	2E0EGM
5022	lan	2E0DUE
5037	Phil	2E0PGC
2899	Brian	G7IIO
5060	Stella	G0EKP

Eltham Margate. Broadstairs Benfleet Grays.

Marc

۰

### Talking with Taiwan on the radio

Jim, BW/G4TDS, RNARS 3355 living in Taiwan had picked up the buzz that GB7CO was up and running, so took a flyer and gave us a call on Wednesday afternoon (GMT 16:30-ish) of the 7th of February. For Jim it was 23:30 local time, but that didn't stop him booming in from nearly 10,000 Km/6,074miles away in what is a first for our new venture. Just what this system was intended to do -link up our RNARS members worldwide -plus F5VMR an expat living in France who has been very helpful in setting up DMR

### Harwell Rally (Didcot) Joe Kirk

Saturday 10th of February and Joe Kirk was in early to set up the RNARS stand with its large feather banner swaying under the gentle breeze of warm air currents circulating inside the venue. This was one of those rallies that is

more attuned to the needs of the amateur radio constructor with a healthy mix of old and new items for sale, where among the stands you could find components and modules of every kind. The type of things that every home constructor really likes to appreciate. Sadly, missing



was the Royal Signals stand, and we had a pleasant chat with our friends at the RAFARS stand. It was a well attended rally and an enjoyable day with the usual surge of interest at the beginning followed by a steady stream of enthusiasts during the rest of the afternoon. There were two applications including one re-joiner, and fifteen members signed in during the course of the day.

Joe

### Next Rally: Kempton Park Rally: 14th April 2019 Doors open at 10am





Opposite: A busy day in the HQ Shack in February

### Silent Key Des Shepherd G3LCS

The funeral service for Des took place on 29<sup>th</sup> January 2019. There were around 125 people there including family, friends, neighbours and members of various organisations to which Des belonged.

Desmond Arthur Shepherd was born in 1930 in Wolverhampton. After service in the Royal Navy he worked for the Diplomatic Wireless Service at Hanslope Park near the family home in Haversham, Buckinghamshire. He met Sheila at a local dancing venue and, after marrying in 1956, he was transferred to Singapore. He later became a Chartered Engineer and ran his own business which was to take him on many trips abroad.

He was an active member of the Milton Keynes Amateur Radio Society which was located at Bletchley Park. He was an early member of the Royal Naval Amateur Radio Society number 0038 and an active CW operator. He later became a member of the First Class CW Operators Club, number 1736. Among his other interests was membership of the North Buckinghamshire Wood turners Club. *RIP Des.* 

W L Mahoney

# PLAY BEFORE YOU BUY

The experience of joining the digital age in radio got me very close to losing some dentine and it is a lesson in patience for all first-timers like me. There's one cardinal rule here **-Play before you buy.** Look at how it works online. Look at how the providers present the information on their TalkGroups. Look at what is available in terms of radio equipment and see how it could work for you. I chose the Brandmeister route mainly because that is where the military & veterans talk group can be found.



https://www.pistar.uk/dmr\_bm\_talkgroups.php



If like me you bought a handy Boafeng RD-5R from 'radioddity' then it does come with some frequencies already in its memory, and it also provides the facility of switching between analogue and digital. It also comes with a programming lead that connects the radio to a PC. The new style programming leads no longer have the interface chip embedded in the USB plug. It is now integrated within the radio instead. A much better arrangement.

Out of the box I switched the radio on and found I could enter my local analogue network frequencies and chat to one or two of the locals -it works. Looking at the battery it was only about half charged. The best thing to do at the very beginning is to unpack the charger and drop in the radio until there is a full pressure of voltage in the tank... I didn't and almost got caught out towards the end. In the meantime you can do a few things until it is up to capacity. I suggest you create a DMR folder in your file system on the PC, then go online and get to the radioddity download website where you will have to scroll down until you find the icon of the model you bought -click on that. This is where you find documentation control does not exist because some of these are third party:

### https://www.radioddity.com/pages/radioddity-download

Ask around and take notes from which you later can write down a plan of attack. Find out where to register online for a digital identity, then go and get that. Then you can register with a digital services provider using that ID. When your device is fully charged then you can start to program it using your PC.

## SEA STORY - continued

### © Eric Bray M0HFF

One of the 'T' ratings fired up the 20" arc light, and illuminated the target. The Duty Officer identified it as one of 74 the Elint, (ELectronic INTelligence), 'trawlers', which followed our military ships around like pet dogs. They had more radio aerials on them than they had fishing nets. We changed course suddenly, and applied power, hoping to get close enough to read the name, but the vessel darted off at a most un-fishing boat speed. Radar plotted it at 35 knots, until it was several miles away, when it slowed and matched our course and speed again. A message was compiled and drafted to the Min of Defence, detailing the incident.



At five past twelve, my head touched my pillow, then I was being 'shaken' for breakfast, before the forenoon watch. "Your pal's still out there, about ten miles astern."

"Uh?" My body was on watch, my head hadn't caught up yet. "Your trawler, they're going to send a chopper out to photograph it, shortly."

"Oh!" At twelve and a bit, I blundered down to the galley, running on automatic, ate something I have no recollection of, then crashed into bed again. I was excavated at five-forty five, for the Second Dog watch. After the evening meal, I went back to bed,

and 'died', until I was rousted for the Morning watch. After that, it was breakfast at eight, then back to the EWO for nine, and daily routine duties, i.e. scrub the passage!

Taff the Tiff was nursing his other babies, the S and X band jammers. He was dashing frantically up and down from the attic room to the EWO, and back, juggling test gear and smoking soldering irons. The basic jammers were common across the fleet, but the three Carriers had an additional amplifier, because they made such large radar targets. The jammer was supposed to bury the reflection under a mess of noise, producing a huge splodge on the enemy's radar screen, making it useless for range-finding. Again, they were hand-built, and the heart of the amplifier was a temperamental beast called a Klystron. The Klystron was a special, very expensive, valve, and very prone to frying itself. It needed several hours of 'stand-by' power, to wake it up safely, which was handy when you needed them in a hurry! Should the jammer

transmitter need re-tuning, to a different radar target, for instance, you had to switch the Klystron to stand-by, then re-tune, very slowly, then wait until it settled on the new frequency, before powering up again or it threw a 'wobbly' and immolated itself, or switched off, (tripped), completely. In that case, Taff had to wait several hours, while it cooled, then start again, from 'stand-by'. Sometimes they tripped out because somebody sneezed, or if a catapult fired an aircraft into the sky, but usually they tripped out because they felt like it!

Just before we broke for lunch, the Chief called me into the EWO, and gave me an A4 manila envelope, with the words, "A memento for you!" Inside was an aerial photograph, measuring about ten by eight, of a boat festooned with radio aerials. Its name was partly readable, and partly weird back to front letters. "It's your Elint trawler!" Chiefy explained. "As close as we can get, its name is Capitan Skyrati." I studied the photo. The elliptical hull had a boxy cabin placed centrally, with a garden shed perched on top of that, for a wheelhouse. Scattered haphazardly around the boxes, and on cross-stays on the stubby mast, were assorted lengths of whip aerial, as well as a long-wire that ran from the lower cabin, to the mast-head. On the boat's stern, a man in a tatty tee-shirt and jeans was making an obscene gesture to the camera. Centrally mounted on the garden shed was an object that looked like a large frying pan, but it had the handle on the inside. I asked what it might be. "Ah, now. It would appear that they have satellite communications! Now what would an honest fishing boat want with that? Even WE don't have it, yet!" Chiefy pointed at the man in the stern. "A few frames on, he turned round, dropped his pants, showing us his buttocks!" I still have that photograph, rather dog-eared, now, amongst the junk a person collects over his lifetime.

That week at sea was spent testing every bit of equipment, especially things that had been stripped down during our stay in dock. The final day was spent performing high-speed runs. We left a huge white stripe of boiling water, and a line of black smoke behind us, as the whole ship trembled with the effort of punching through the water. Then it was time to play at daisies again, lined up on the edge of the Flight Deck, as we returned to Portsmouth Harbour. This time, we were on the 'land side', and could see Southsea, the fort, and the building that housed C in C Fleet, as we returned to Middle Slip, and were tied to the land once more. It is strange how quickly you become used to the trundling noise of the prop-shaft, down in its vertical hole, and the constant rocking and swaying of the ship, so when it stops, it seems weird!

Weekend leave was granted to the off-watch half, and Cinderella to the off part of the on-watch, if you follow that. I went to bed, and don't even recall being sat on when the lads staggered back at something past midnight. We stayed in harbour for a week, re-repairing defects, and chasing all the odd jobs that had been left, such as scrub the passage. The EWO stayed on full watch-

keeping, although it was reduced to a one man watch, for safety, not operational reasons, while Taff cosseted his babies, and fine-tuned them to perfection. We were told that it was better to leave the equipment running during short stays, rather than shut them down, and have to re-start them, because the stresses involved caused more damage. His plans were wrecked when a stoker, working on the jetty with a fork-lift truck, managed to drive through the power cables. The resultant big blue flash removed his eyebrows, and dumped Hermes into total darkness.

As the cooling and ventilation fans ran down, the battery powered emergency lights flickered on, but the damage was done. All the electrical equipment, devoid of cooling air, cooked itself. It took about twenty minutes to reconnect shoreside power, and most of the day restarting everything, then resetting it, and beginning the testing procedures all over again. Taff was having kittens when he restarted his babies, in case they had been shocked into insanity. Everything seemed to have survived, though, except the tape recorder. (Hooray, no more Morse tapes!) but unfortunately, it was soon fixed.

The other watch had weekend leave granted, then it was daisy time again. Out in clear water, we worked up to full speed, to check if a propeller imbalance had been cured. Everything was fine for ten minutes, then the boilers were hastily shut down. It turned out that the desalination plant had begun oscillating, and then failed totally. We had been seconds away from a mighty bang when the boiler fires were put out! We drifted, at the mercy of the wind and tide, powerless except for diesel generators, while the stokers laboured to strip and repair the de-sal plant, then restart it, after flushing the salt out of the fresh water pipes. Another two hours passed, then we limped back to Portsmouth, while the boilers cooled, so they could be examined for damage. After a few tubes had been withdrawn and replaced, we started again.

Back in Portsmouth, after another week at sea, all the remaining junk was removed from the flight deck, then a specialist team of dockies stripped all the non-skid paint, resurfaced, and re-marked it, and generally fiddled about while we stored ship. On Friday, weekend leave was granted to all non-locals, while the locals were split into two sections, and had a day each, thus keeping the bare minimum of men aboard to keep things running.

### Chapter six. Next Stop?

On the following Monday, we sailed again minus two bodies. One was AWOL, (Absent WithOut Leave), and the other had fallen off a ladder, at home, while getting something from the loft, and was in hospital being patched up. He would catch up with us when he was fit to travel. I was operating the UA9, just after taking over the afternoon watch, when I picked up two new targets, one

was going tacketty-tack, tacketty-tack, rather like a train rolling along the track, and the other was a slower, low-pitched, irregular bloop. Pete told me that the first one was the Al18, fitted to Sea Vixens, amongst others, while the low one was a Blue Parrot, fitted to Buccaneers. I reported the contacts to the bridge, then shortly after, we began to wind up the speed, and changed course. The first 'wave' of our aircraft was inbound. The SAR screech-whined into life, then thrashed off to its duty position, matching our speed, but holding station slightly aft, and a hundred or so yards to port, out of the line of the 'runway' but where its crew could see what was happening on the flight deck. Nothing much else happened, for a while, and then there was a sudden ear-splitting howl, followed by a deep roar. "He missed!" Pete said. "If you listen to the noises, you soon learn to recognize the sounds. That was a Vixen!" - Skreee – whump – howl – roar! "He hit the deck, but missed the wires."

- Skreee – whump – howl – roar! - Skreee – whump – howl – roar! But this time there was an underlying noise like a giant zip-fastener, -ZZZZzzzz. The engine roar didn't fade, until the pilot throttled down.



"One!" Said Pete. The next one flew past, without attempting to land, as the deck was still blocked by the previous 'trap', or 'arrested' aircraft. The Skree – whump – howl – roar, sometimes with a zzz, sometimes not, went on for half an hour, then the helicopter returned, and we slowed down to our previous speed.

An hour later, we went through it atch, a third group arrived, but these

all again. Just before the end of the watch, a third group arrived, but these sounded much different. They proved to be Fairey Gannets. Three of them were long range radar search aircraft, with a huge dome slung under the belly, which made them look pregnant. The fourth one was referred to as the 'Cod', it lacked the radar, and was the odd-job machine, used for ferrying mail, and bits and pieces when the range to shore was too great for the helicopters. After the watch, I went up to the flag deck, for a 'goof', but there was nothing to see except some new wheel marks on the new paint, and the SAR chopper, tied down in the port aft corner of the deck, where a ring of white paint with a large 'H' centrally in it, marked the 'spot'.

My next watch was the Middle, then the forenoon, which was complete with Skreee – whump – howl – roar! This signified another group of aircraft arriving. While I was trying to sleep, during the afternoon, they began playing with the catapult, flinging our planes into the sky, so that they could land again, after a

trundle round. So now, we had to put up with - -Skreee - howl - Thud! (lurch) -roar - pssssst, - Skreee - howl - Thud! (lurch) - roar- pssssst! This was followed after a while, by the landing noises again. This went on for several days, the interval between launches, or landings, reducing slowly, as the deck crews got into the 'swing' again, and the new boys began to 'gel' into the team. As the Pilots learned, or refreshed, their skills, more aircraft 'trapped', and there were less 'bolters', (misses).

I finally found the time and energy to watch, one afternoon. Eight aircraft were parked along the edge of the deck, all with their winas folded. There were two Buccaneers, five Vixens, and a radar Gannet. They were all making howl-screech noises. Lots of bodies. dressed in coloured and various hats windcheaters, were millina about. The SAR chopper was



parked in its usual spot, on the 'H', its rotors turning slowly as it warmed up. Hermes made a gradual turn, coming more into wind, then poured on the power, until we were pounding along. Two Vixens were marshalled out of their parking places, and positioned at the beginning of the catapult tracks, guided by baton wavers. The Vixens came to a halt with their main wheels positioned on what looked like a pair of roller-conveyors mounted cross-ways, intended to help ensure that the aircraft were correctly aimed down the deck. More arm waving, then the wings were hydraulically unfolded, and locked into place, while ground crews swarmed over the machines, checking things. More deck crew hooked a thick wire loop onto fittings under the wing, the loose loop trailed across the catapult track. Another man hooked a bar from the tail of the aircraft to a bracket on the deck. Two 'pop-up' greenhouses were situated up near the

wet end of the cat tracks, one by each, with a man's head visible inside. I learned later that he was the cat controller. He set the correct pressure for the aircraft type and weight, on the steam valve, and decided when to apply the pressure. The cat shuttle, a thick hook, ran forward slowly, and applied tension to the wire 'strop', as a section of the deck behind the aircraft was jacked up, forming a jet-blast deflector.

The Pilots checked things inside, pulled their straps tight, wiggled the flying controls, crossed their fingers, then would up full power, at the instigation of a deck man, who wore a white hat. He made a wind-up motion, before crouching down, pointing at the 'greenhouse'. Steam pressure was applied to

the cat piston, the 'greenhouse' slid down, and with a whump, the Vixen was accelerated from stationary, to flying speed, around 150 mph, in less than a second, and over a distance of about a hundred feet. It hurtled over the end of the deck, leaving a trail of black smoke, sagged down towards the waves, then gently climbed away, banking off to one side as it went. The wire strop fell into the water, discarded, its job done.


As I watched, I began to see a pattern in the actions of the deck crew. Red



hats were fuellers or armourers, Yellows were service crews. Greens were marshallers, and Whites were cat crews. Each man also had either a number or an initial on his windcheater, which designated his duty. The Gannet was last, waddling clumsily to the its twin propellers cat. on concentric shafts turnina in opposite directions on its nose. It lined up, then unfurled its triple

fold wings, rather like its namesake preparing to launch off a cliff. The props wound up to full bellow, then the cat tossed it into the air with a gentle phut, as it needed nowhere near the speed of the Vixens or Buccaneers. The seven jets formed up into a group, in the air, and roared off, leaving the air clear for a group that had been launched earlier, to land. The in-comers settled into an oval anti-clockwise 'race-track' circuit around the deck, with the nearest side arranged so that it was over the deck. The aircraft were spaced out at regular intervals, and went round and round until the deck was ready.

The first one down was a Buccaneer, which came in from astern, its wheels, landing flaps, and arrestor hook dangling. It settled into line, its nose high, with lots of power on, leaving a smoky trail to indicate the effort involved, as it wobbled down to the deck. It slammed down on its stubby legs, the stiff wings flexing as the springs sagged under the impact. Full power came on, the splittail fuselage airbrakes closed, and – the hook caught the number two wire which dragged the machine to a standstill as the hydraulic brakes allowed the wire to unreel. The engines screaming full power until the Pilot accepted that he had stopped, and throttled back.



Eric M0HFF

### **INVESTIGATIONS ON A GALVANOSCOPE**

### Jürgen H. Timcke, HB9ANE, RN 3493

### Introduction

Without any doubt: we radio amateurs have a very interesting technical hobby with possible activities spread over a wide area. We can make: contacts in various modes with other radio amateurs all over the world, experiments with antennas. theoretical investigations about high frequency technical connections, to name only some of them. But there is still another and very interesting point: we have the privilege to built not only our transmitters and receivers by ourselves, but also all kinds of other appliances for our hobby. One of the useful auxiliary appliances is a galvanoscope. I have built one and will describe it in this article.

#### Part A The theory of a galvanoscope

The function of a galvanoscope is based on the fact, that a direct-current carrying conductor will generate a magnetic field around itself. lt becomes weaker with increasing distance from the conductor and conversely, stronger with increasing current flow through the conductor. The magnetic field lines are concentric circles around the conductor and vertical to it. Using a compass needle the direction of the magnetic field lines can be determined. This is shown in figure 1

Note: Conventional Current rules that the direction of the DC from a battery is from plus to minus -as opposed to electron current which flows from minus to plus!

### Part B The design

To avoid the influence of metallic parts near to the compass I constructed the galvanoscope completely out of wood, also the inner stiffening pins are

Magnetic field line Line of vision B Magnetic field line Line of vision HBSANE



wooden. Only the two jacks (plus and minus) and their connections are of metal. The compass is a normal one, its dial has a diameter of D = 35 [mm] and the scale division is  $\alpha = 5$  [°]. It must be positioned directly and near below the current-carrying conductor.

If one substitutes the conductor by means of a coil then, without an alteration of the current strength, the magnetic field will be stronger. Result: the sensitivity of the galvanoscope increases, an advantage if only very little currents are available. Because of that I built my galvanoscope with a coil, see figure 2

### Technical data:

The coil consists of 18 (2x9) windings of enamelled copper wire, diameter d = 0,5 [mm] (without the coat of lacquer). The calculated ohmic resistance of the coil is extremely low: R = 0.45 [ $\Omega$ ] only. For comparison I measured it with a multi-meter (VOLTCRAFT VC 940), result: R = 0.5 [ $\Omega$ ]. This value I used for calculations. The inductivity of the coil is L = 31.6 [µH], measured with PEAK atlas LCR 40



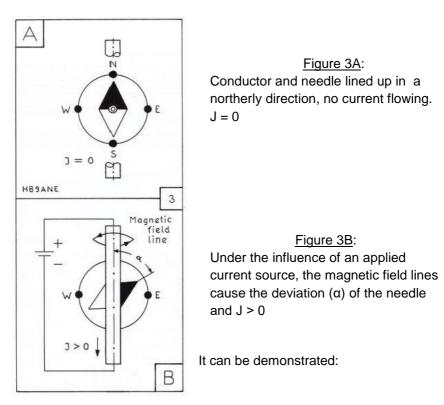
Figure 2 - My home-made galvanoscope

**Editor's Note:** Later on ou will come across occasional formulas such as:  $\alpha = f(J)$  or y = f(x) or an expression like  $y = f(x^n)$ 

All these are expressing the idea that the item on the left of the equals sign is a function of what is on the other side of the equals sign. E.g. angle  $\alpha$  is dependent on the current J, and so on. Hence, y is dependent on x or on x<sup>n</sup>

### Part C How do you use a galvanoscope?

The galvanoscope is <u>not</u> a measuring instrument. That means one cannot use it to measure the strength of a DC current flowing along a conductor. It is a simple, but ideal little appliance to indicate that current is or is not flowing in a conductor. Both the conductor as well as the compass needle must be lined up in direction to North, see figure 3A.



- a) if the current in the conductor flows from plus to minus then the needle deviates from North to East, as in figure 3B. The reason behind the needle's behaviour is that the magnetic field around the current carrying conductor is stronger than the terrestrial magnetic field, and because of this it forces the needle to deviate out of its North-South position.
- b) the deviation of the needle from North to East proves the direction of the magnetic field lines around the conductor, see figure 3B.

### Part D First tests and results

For the first tests of the galvanoscope to check whether the needle reacts or not when a direct-current flows through the coil I used one of the well-known over the counter brands of 9V battery (U=9V) with no other technical data being indicated on it: neither the permissible current load J nor the internal resistance R<sub>i</sub> Because of that I could not calculate the current J in the electrical circuit J=U / (R<sub>i</sub> + R<sub>a</sub>) when the battery is connected to the galvanoscope. Note: For the current use the letter J and not I!

To avoid any risk I was therefore very carefully before I connected the battery to the galvanoscope. For that reason I made a rough calculation by means of Ohm's law, using the DC resistance of the coil and the nominal voltage of the battery: J amps = U [V] /  $R\Omega$  = 9V /  $0.5\Omega$  = 18A. Well, this is not realistic because of the missing R<sub>i</sub> but it gives at least a certain impression as to how the battery will be loaded when it is connected to the galvanoscope.

I connected the battery to the galvanoscope and the needle shows immediately a deviation to East, that means  $\alpha = 90^{\circ}$ . Well, the needle reacted as expected. However: the battery heated up very quickly. Because of that I made a test; the temperature increased within 6 minutes from t = 27.6 °C to t = 54.1 °C. With this small resistance of R = 0.5 $\Omega$  it represented a short circuit. With a resistor in the electric circuit the current could be limited, but not so precisely as with a power supply with variable and then constant current values. Interjection (The heating of 9V battery is part of an investigation at work, and which I will publish later on (Title: "A study on 9Volt compound batteries of different manufacturers").

### Part E Determination of the positive pole of a direct voltage source

The deviation of the needle is dependent on the direction of the current in the conductor or coil over the compass, and can be used to determine the positive pole (+) of a DC voltage source on which the polarity of the terminals is unknown. For example, If the needle deviates from North to the:-

EAST: The wire from the voltage source connected to the plus jack of the galvanoscope is connected to the positive pole of the voltage source, see figure 4A.

WEST: The wire from the voltage source connected to the plus jack of the galvanoscope is connected to the negative pole of the voltage source, see figure 4B

For safety reasons it is recommended to add a current limiting resistor in the circuit (represented in figure 1 by dotted lines). Note: In the case of an unknown voltage source I used red and black wires in the photos of figure 4A and figure 4B.



Figure 4

How the change in current direction by reversing the battery's connections influences the direction of the needle's deviation:

A = from North to East B = from North to West

# Part F

**The needle deviation angle**  $\alpha$  = f(J) (alpha is a function of the current J. Ed)

Only one of my books about HF techniques mentions the function of a galvanoscope; that the angle  $\alpha$  of the deviation of the needle depends on the strength of the current in a conductor.

But, I come to the surprising fact that neither in the above mentioned book or in others have I found a diagram of  $\alpha = f(J)$ . Because of that the question arose: which tendency has  $\alpha = f(J)$  been presented in a diagram? Like, for example, one of the mathematical equations y = f(x) or  $y = f(x^n)$  or any other? To find an answer to this question I made corresponding investigations to determine  $\alpha = f(J)$ .

Based on the results mentioned in chapter D it was clear, that a 9Voltcompound battery could not be used for this investigation.

To be continued:

# **BRANCH NEWS - In Brief**



The crew of HMS Protector found an unusual spot to have their Christmas dinner in 2013. This Christmas, Naval vessels will be deployed across the world, from the Type 45 Destroyer HMS Dragon in the Gulf to the Type 23 Frigate HMS Argyll in the Pacific.

**HM Forces website** 



#### Royal Marines thanked by Norwegian monarch



Norway's monarch Harald V thanked Royal Marines for their participation in the largest military exercise his country has hosted in three decades. The 81year-old head of state called in on Vaernes Camp, next to Trondheim airport, to visit participants in Trident Juncture, home to the Arbroath-based

marines for the final stage of the war game. For the bulk of the exercise, the men of X-Ray Company, 45 Commando, have been deployed aboard US assault ship USS Iwo Jima. After crossing from Reykjavik in Iceland the 'X-men' were sent ashore with some of their hardware, including Viking armoured vehicles for the live-action ground phase of Trident Juncture.

#### royalnavy.mod.uk

F-35s ready for front-line operations



Naval aviators can now fly the world's most advanced fighter on front-line missions after the F-35 Lightning was declared operational. In front of a new hangar built specially to house the stealth fighters at their home on land – RAF Marham in Norfolk – Defence Secretary Gavin Williamson announced the fifth-generation jet was ready to take its place in the nation's aerial order of battle. Nine F-35s are on UK soil at present, flying with the legendary 617 'Dambusters' Squadron.

#### royalnavy.mod.uk



# THE ROYAL BRITISH LEGION

6 June 2019 marks the 75th anniversary of The D-Day Landings – one of the most remarkable Allied wartime operations.

The Royal British Legion is working with the UK Government and other stakeholders to plan significant commemorations to mark D-Day 75, both in Normandy and across the United Kingdom.

We're excited to announce that The Royal British Legion, in partnership with Arena Travel, have chartered a ship, the *MV Boudicca*, to provide a fully funded tour for 300 D-Day Veterans. Each veteran is able to bring one carer who will also be fully funded. Priority will be



given to veterans who participated in the D-Day Landings, with the remaining spaces allocated to Normandy Veterans via a ballot.

britishlegion.org.uk/

### £20 million for D-Day landings memorial

British servicemen and women who gave their lives in the D-Day landings to be commemorated with a new memorial.

From:

<u>HM Treasury</u>, <u>Prime Minister's Office</u>, <u>10 Downing Street</u>, <u>The Rt Hon Philip</u> <u>Hammond MP</u>, and <u>The Rt Hon Theresa May MP</u>



The British servicemen and women who gave their lives in the D-Day landings and in the Normandy Campaign will be commemorated with a new memorial, supported by £20 million.

www.gov.uk/

Page 24

# Normandy return for D-Day heroes

17 January 2019

Portsmouth and the sands of Normandy will become the focal point of world events for what is likely to be the last major commemoration of the D-Day landings featuring the men who were there.

Up to 300 veterans have been invited to join a cruise ship for a unique 'return to Normandy' experience, one of the key events in this summer's anniversary announced by Vice Chief of the Defence Staff General Sir Gordon Messenger.

The senior Royal Marine was joined by serving personnel from the three Forces, plus veterans, in Portsmouth's D-Day Story Museum to reveal

some of the ways Britain will commemorate Operation Overlord this June. royalnavy.mod.uk

> "D-Day is an event which changed history and shaped modern Europe, but it is made up of thousands upon thousands of human stories, stories of bravery, determination and overcoming adversity."

> > General Sir Gordon Messenger

There's more information on the royalnavy.mod.uk website













48 (RM) Commando coming ashore on D Day

### Order of the Day

"It is to be our privilege to take part in the greatest amphibious operation in history – a necessary preliminary to the opening of the Western Front in Europe which, in conjunction with the great Russian advance, will crush the fighting power of Germany.

This is the opportunity which we have long awaited and which must be seized and pursued with relentless determination; the hopes and prayers of the free world and of the enslaved peoples of Europe will be with us, and we cannot fail them.

Our task in conjunction with the Merchant Navies of the United Nations, and supported by the Allied Air Forces, is to carry the Allied Expeditionary Force to the Continent, to establish it there in a secure bridgehead and to build it up and maintain it at a rate that will outmatch the enemy. Let no-one underestimate the magnitude of this task.

The Germans are desperate and will resist fiercely until we outmanoeuvre and outfight them, which we can and will do. To everyone of you will be given the opportunity to show by his determination and resource that dauntless spirit of resolution which individually strengthens and inspires, and which collectively is irresistible.

I count on every man to do his utmost to ensure the success of this great enterprise which is the climax of the European War.

Good luck to you all, and God Speed."

### **Beach Landings**

5 beach areas were targeted, from west to east:

'Gold' (around Arromanches),
'Juno' (around Courseulles),
'Sword' near Ouistreham).
'Utah' (near Martin de Varreville),
'Omaha' (around St Laurent)



### **Troops Landed**

Under the command of Allied Naval Commander-in-Chief Expeditionary Force Sir Bertram Ramsey



132,815 men in total (75,215 British and Canadians) + (57,600 American) were landed from ships and craft on 6 June 1944.

Operation Neptune was completed on the 30th June 1944 ('D'+24), when responsibility for the reception and defence of shipping was transferred to the Flag Officer, British Assault Area and the Eastern Naval Task Force was formally disbanded.

By this date, 570 Liberty Ships, 180 troop transports, 788 coasters and 905 LSTs, as well as 1,814 LCTs and LCI(L)s, had delivered their cargoes to the far shore, landing 861,838 men, 157,633 vehicles and 501,834 tons of stores.

The build-up convoys continued and a strong seaward defence was still necessary, to protect the anchorages and convoys against the surface ships and Uboats based on the Biscay coast, as well as the "Small Battle Units" deployed from the beaches to the east of the River Orne, until the former were all sunk or neutralised (in late August) and Le Havre was captured on 12 September 1944.

Unfortunately, Admiral Ramsey was killed in a plane crash in 1945 when the military aircraft in which he was a passenger is reputed to have iced up and became too heavy to control.

# **IN THE NEWS!**

### **Global Bases for a Global Britain?**

The Secretary of State for Defence has used an interview with the Daily Telegraph to announce a substantial change in the UK's defence posture which may lead to the opening of new permanent bases in the West Indies and the Far East. While it is perhaps a little unusual to see such a major policy shift trailed via a national newspaper interview, and not through the medium of a major defence policy document such as the MDP, it is potentially an intriguing development.



#### thinpinstripedline.blogspot

### CSIRO maintains European Space Agency



CSIRO will maintain and provide operational support for the European Space Agency (ESA) in WA. This is the first time that an Australian organisation has been selected to manage day-to-day operations at the ground station. The agency is located at New Norcia, 130 kilometres north-east of Perth in Western Australia.

### **Critical Communications**

### US Navy moves toward unleashing killer robot ships on the world's oceans

The Sea Hunter, developed by DARPA, has launched the Navy down a path of developing a fleet of unmanned ships that could upend the way the Navy has fought since the Cold War. (Defense Advanced Research Projects Agency)



(The US has been flying 8 ton UAVs in the airways amid commercial passenger flights for some time now. Just waiting for a mid-air collision to happen. I wonder what excuses they will conjure up for themselves when it happens -**ed**)

US - defensenews

# **IN THE NEWS!**

### "Black Ops spy ship" arrives in Odessa "in show of strength to Vladimir"

The cutting edge warship was earlier photographed passing through the Bosporous Straits in Turkey on its way to the Black Sea port of Odessa -has docked amid a war scare with Russia.

HMS Echo H87 (pictured) is a hydrographic research vessel.



Patrick Knox, The Sun/NavyLookout

### Changes to the Band Plans

If you do not receive copies of RadCom you might not be aware of the latest changes to the published Band Plans for 2019. You will find the updated Band Plans at the following web address:

https://rsgb.org/main/operating/band-plans/

### West London Radio & Electronics Fair - Kempton Park - 14th April 2019

For further information you can contact the organization online at:

www.radiofairs.co.uk

### WannaCry cyber attack costs NHS £92 million

In their October 2018 publication on 'Securing cyber resilience in health and care: a progress update', the Department of Health and Social Care estimated the cost of WannaCry to the NHS as £92 million. The DHSC used a variety of factors (average number of NHS trusts involved) and categories (direct and



resource) to estimate the financial impact on the NHS but this does not include a consideration of other organisations outside of the health and care who were also impacted.

ukdj

# **IN THE NEWS!**

#### Jet pack used to complete Royal Marines assault course

Ex-Royal Marines Reservist Richard Browning flew a 1000bhp jet pack suit around the Royal Marines assault course at the Commando Training Centre in Devon. Royal Marines Captain Oliver Mason said:

"Royal Marines are sometimes called 'supermen' for their achievements, but even we stop short at the ability to fly. Watching Richard float, fly and



hover around the assault course was a very impressive, surreal experience. Imagine what we could do with these suits on the battlefield – although Royal Marines pride themselves on being stealthy and one thing the jet pack isn't is quiet." Watching Richard float, fly and hover around the assault course was a very impressive, surreal experience. Imagine what we could do with these suits on the battlefield – although Royal Marines pride themselves on being stealthy and one thing the jet pack isn't is quiet."

ukdj

#### DE&S awards £23m radio contract keeping sailors connected at sea



The state-of-the-art radios will be installed on 39 ships in total, including Type 23 Frigates, survey and ice patrol vessels, mine hunters and RFA supply ships and will be used to communicate with other ships, ports and aircraft during operations. They will replace numerous older radios. As more modern pieces of equipment they are easy to use and can be updated via software and operated remotely. **Defence** 

**Minister Stuart Andrew said:** "These radios will provide UK warships and supply vessels with an essential link to the outside world, both in home waters and on operations around the world.

mod.gov

### UK spends \$507m on final four P-8A Maritime Patrol Aircraft - ukdj



Boeing has been awarded an almost \$2.5 billion contract to produce 19 P-8A Poseidon maritime patrol aircraft for the US Navy, Norway and the United Kingdom. The UK intends to procure 9 of the aircraft in total and had already ordered five. This purchase brings the total UK order of P-8A Poseidon Maritime Patrol Aircraft up to 9. Cost is less than £100m each.

# **SDR RADIO**

#### Southgate Amateur News

### Lime SDR (and PLUTO, too) sends TV

If you have experienced software defined radio (SDR) using the ubiquitous RTL SDR dongles, you are missing out on half of it. While those SDRs are inexpensive, they only receive. The next step is to transmit.



[Corrosive] shows how he uses DATV Express along with a Lime SDR or a Pluto (the evaluation device from Analog Devices) to transmit video. He shows how to set it all up in the context of ham radio. An earlier video shows how to receive the signal using an SDR and some Windows software. The receiver will work

with an RTL SDR or a HackRF board, too. You can see both videos, in the link below.

The DATV Express software has plenty of options and since SDR is frequency agile, you ought to be able to use this on any frequency (within the SDR range) that you are allowed to use. At the end, he mentions that to really put these on the air you will want a filter and amplifier since the output is a bit raw and low powered.

If you are old enough to remember when a TV transmitter was a big box full of circuitry, seeing video pour out of a little circuit board is pretty amazing. What's more, is that on transmit and receive you can do an impressive amount of processing in software that would have been very advanced using traditional hardware.

Oddly enough, the RTL SDR was originally made to receive TV anyway. You can actually do the transmit with nothing but a Raspberry Pi, and [Corrosive] mentioned he'll do a video about that soon.

https://hackaday.com/2019/01/19/lime-sdr-and-pluto-too-sends-tv/

### THE VERY PECULIAR WORLD OF AMATEUR RADIO BBC Neil Meads

In the face of the internet, mobiles and instant messaging you might expect the hobby of amateur radio - or ham radio as it's also known - to be on the decline.

But in the last three years, the number of amateur radio licences has risen by over 8,000 - with 80,000 currently issued in the UK.

Using designated frequencies, amateur radio enthusiasts communicate with people over the world. Many prefer the relaxed approach of 'rag chewing' or chatting at length with people, who often become friends - while at the opposite end of the spectrum 'contesters' compete to make as many contacts as possible in a given period.

The hobby is also a public service, with Raynet (in the UK) stepping in during emergencies when regular communication networks fail. Amateur radio enthusiasts are currently contributing to relief efforts following Typhoon Haiyan in the Philippines.

BBC News joined the Chorley and District Amateur Radio Society as they put on a special "Castles and Stately Homes On The Air (CASHOTA)" event at Astley Hall, a Grade I listed house in Lancashire. The club is keen to break down traditional stereotypes of amateur radio enthusiasts and offers free training courses to its members who range from 8 to 80. (13 Nov 2013)



DEEP DOWN YOU KNOW IT MAKES SENSE

Page 32

# **BOOKS CORNER**

### The ARRL Handbook 2019

New projects and content for this edition includes a simple SLA Float Charger project, Amateur Radio Data Platforms, the latest information on WSJT-X digital modes, filter and circuit design software, low-Noise VHF and UHF Oscillators, an update on Solar Cycle 24, updated SSTV practices and technology, designing dual-band loaded dipoles and even a latest transceiver survey. Plus, new component tables, reference articles, material characteristics, and guidelines for SDR design.

This book now comes with a download suite of a fully searchable eBook digital edition of the printed book, as well as, software, PC board templates, and other support files.

#### **Building a Transceiver**

By Eamon Skelton, EI9GQ & Elaine Richards, G4LFM

Building a Transceiver is based on the hugely popular 'Homebrew' column in RadCom written by Eamon Skelton, EI9GQ. Readers will find that the book covers the detailed electronic design process and practical constructional techniques necessary to build the unit. Photographs are also provided to help the reader

visualise the final layout of each section. Each element of the transceiver is described fully with details of components and any board layouts available.

#### Secret Pigeon Service (Hardback)

Gordon Corera

BBC security correspondent Gordon Corera reveals the story of MI14 and the Secret Pigeon Service during the Second World War for the first time in this compelling read. Using extensive original research and declassified documents, he reveals the inner workings of 'Columba' an operation that saw 16,000 plucky homing pigeons dropped in an arc from Bourdeaux to Copenhagen in an effort to bring back intelligence from those living under Nazi occupation.









### FALKLANDS JOURNAL Pt 2 Dr Stephen Palmer GM0EQS/Ken Randall G3RFH

### By kind permission from the Falkland Islands Journal

### Candlemas Island expedition 6-24 March 1964

Ken Randall's lengthy and highly technical description of his part in the expedition to Candlemas Island has been substantially edited. Explanations and editorial additions are shown within square brackets [...] What is important to be remembered is that Ken's radio operation is the first and only time that such activity has occurred on Candlemas Island. It is well worthy of the



description of 'unique' and is a remarkable achievement for a 'one-man' operation.

Ken Randall continues: "The hydrographers wanted a full-scale survey of those islands which lie about 2,000 miles southwest of Cape Town and about 2,500 miles east of Cape Horn. Very little was known about the South Sandwich group and there was certainly some doubt as to the exact position of them. As well as putting parties ashore for a day or so, there was to be a main party put ashore on Candlemas Island, the third one down in the group, and they would stay there for a period of about three weeks. This was going to be the most useful island to the scientists and much importance was placed on this part of the project.

Dr Ed King, a scientist on the staff of the British Antarctic Survey comments:

This was an important period in Antarctic exploration, especially for the earth sciences, because everything was new, every survey was pushing boundaries. [Ken Randall's account] puts flesh on the dry bones of the scientific reports that came out of that time.

Ken Randall continues: The ship was going to be visiting all the other islands in the group and as this would entail being around 160 miles south of Candlemas for about a week, the usual [radio equipment] would not be very reliable, especially during the day. So a request was sent for a Naval type 612 transportable wireless outfit, working from 24 volt batteries and was an entirely self-contained station, complete with petrol engined battery charger [which failed soon after operations commenced; later it was repaired on the ship and returned to the island]. When this equipment arrived onboard at Portsmouth, no other members of the radio staff had ever seen one before except [myself] and I immediately offered my services as the base station radio operator, with a view to using the equipment on 40 metres outside the Naval operation times. [i.e. on amateur radio bands].



Candlemas Island

The equipment duly arrived, was unpacked and checked and found to be all in order. The first night at sea from Montevideo saw VP8HF on SSB [Single Side Band] for the first time. Regular contact was maintained with [radio amateurs in New York]. The week before the expedition was due to take place saw much frenzied activity onboard, visits to the various workshops to get 'little jobs done',

cadging various bits and pieces from naval stores and in general really getting everything together.

Unfortunately, during tests the Naval 612 equipment now decided to go unserviceable. After a comparatively short time though, the transmitter and power unit were repaired but it appeared that the HF receiver type B46 had gone completely out of alignment and insufficient information was held onboard to carry out a re-alignment. So it was decided that a 62 set would be

taken and used as a receiver only.

On 6 March 1964 at about 7am local time the ship arrived off Candlemas Island in about 30 knots of sub-zero wind, and moderate seas. The island was about four miles away, looking very uninviting indeed. bleak and Roughly the island is almost equ shaped, with the small end of the egg to the north and the fat piece to the south. On the northern



**B46 HF Receiver** 

peninsula was situated the active volcano, emitting clouds of smoke and sulphur fumes. On the southern end was a 3,000ft mountain capped with snow and ice and rising up sheer from a flat plateau about 80ft above sea level which connected with the volcano. The whole island measured about four miles long by about two miles across. The campsite was chosen to give as much shelter as possible from the prevailing high south westerly winds characteristic of the Antarctic. With this in mind the camp was established at

the foot of the 3.000ft mountain, about half a mile the volcano and from situated in a small gully between two hillocks. The party consisted of three scientists (one of whom was a volcanologist), five Royal Marines and myself. Altogether eight tents were erected including one which was used as an insect hatcherv and darkroomlaboratory. One three-man tent was assigned as the



Island Camp Site

Radio tent. Erection of the antennae started that afternoon with the assistance of one of the Marines. Unfortunately, just before completion of this work, a blizzard started to blow and all further outside work had to be abandoned until next day. At 2250 GMT the first QSO [contact] was made with W2MJ [a United States station].

A fairly good night's sleep was had after some discussion as to what happens just before a volcano erupts. The volcanologist in the party was consulted and he put our minds at rest by saying it would not erupt that night! A bad start was made next morning by oversleeping and missing the first (0800) sked [scheduled contact] with the ship. The wind had dropped to a breeze although it was still extremely cold.

Work was completed on the beam and the mast, the latter being made of one inch aluminium tubes. With two sets of three guys everything was made ready for the erection. The enlistment of a further Marine completed the erection party and pretty soon the beam was on its way up to a height of 18 feet. Unfortunately,



Working on The Beam

when it was about 10 feet up, the mast buckled and the whole assemblage crumpled to the ground, the mast looking as if it had been frightened by a snake! Refusing to give up, the mast base and the only straight section of aluminium tubing left were moved clear of the tents and the beam was then successfully raised to a height of six feet. The beam was pointed toward Europe according to the Great Circle map which had been drawn from a globe at the ionospheric station in the Falkland Islands.

A 599 signal report was received from VP8GQ (Signy Island, South Orkney Islands). The beam was rotated a further 90 degrees clockwise and this resulted in another 599 from LU6DIX in Buenos Aires. So the beam was left where it was and most of Europe was worked that evening. DJIBZ [a German station] being the first and G3LGW [an English station] – the first UK based contact. After 172 QSOs it was



The Broken Beam

decided to go QRT and rig a dipole the next morning. The next day the dipole aerial was brought down and the measurements checked. After shortening the



Recycled Antenna As Marker

length of the aerial reception was very much improved and soon many contacts were being made. In two days, 315 contacts had been made.

The weather around the camp up until now had been quite pleasant, bearing in mind the area of the world in which it was situated. The volcano was smoking continuously and the glacier behind us thawed for about two hours daily, long enough for the fresh water supplies to be replenished.

After the AC generator [failed] I decided that I would only take to the air when the band was open [i.e. good conditions] in order to save the batteries. Very heavy QRM [noise] was experienced from South Americans on the transmitting frequency and particularly on SSB voice; they seemed to follow VP8HF and sit right on the frequency despite polite

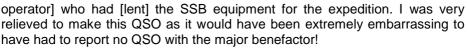
appeals in English and, one suspects, not so polite appeals in Spanish from sympathetic South Americans. This caused a great drop in the number of SSB QSOs and as vast amounts of time were being wasted in trying to clear

#### **RNARS Newsletter | Spring 2019**

interference. The cure was a temporary change to CW. No contact was made with any Far East station, or ZL [New Zealand] or ZS [South Africa] It is thought that the mountain immediately behind the camp had something to do with this. A VE [Canada] operator was heard. By 12 March the batteries were getting low and three ZL's were worked making the first contacts with New Zealand. The remainder of that evening and night was spent in charging batteries although the band was monitored occasionally, practically no signals were being received.

[On Friday 13 March HMS Protector visited Candlemas Island and the defective generator was lifted by helicopter to the ship where an engine change was carried out during the night].

Ken Randall continues: Only 50 QSOs with the United States were made that evening, one of them being W2GHK [a well-known United States amateur radio



On the morning of 14 March, the generator was returned to the camp [by the helicopter from Protector] but due to lack of wind (extremely rare occurrence!), it could not be landed as close to the camp as originally planned. Instead it was deposited some 500 yards away in soft lava dust. After collecting driftwood from the foreshore, the generator was dragged over this wood to the camp, taking the nine men of the party almost two hours to do so. As the AC [alternating electrical current] was now on, the DX40 was tuned up on

15 metres and resulted in 20 QSOs that afternoon. In the evening, another 139 QSOs were made, this giving a total to date of 727.

On the morning of the 15 March on 15 metres, Europeans were coming in with great strength, though none could hear me. They were heard calling for over two hours. Towards midday conditions seemed to be improving as the BBC Overseas service on 21Mhz was [clearly heard]. This day proved to be the





The Full Station

### **RNARS Newsletter | Spring 2019**

worst so far as regards conditions and even though Europeans and Africans were readable all day on 15 metres and 20 metres, none could be worked. A 'pile up' [i.e. many stations calling] developed of stations calling who either could not hear VP8HF, or who were not bothering to listen, because after half an hour of answering calls and giving reports with no replies, I decided to go QRT [station closed down] after a very frustrating day.

Next day it was much the same on 15 metres as the previous day - Europeans could be heard working each other but could not be worked from the South Sandwich Islands. This 'one-way skip' was very frustrating. 20 metres SSB [voice] to Europe was quite successful but extremely poor to the States. Only two QSOs were made on 40 metres during the whole expedition, VP8GQ on Signy Island and KC4USK at a [US] base in Antarctica.

On 17 March BBC film unit arrived from HMS Protector by helicopter and, as it turned out, it was a beautiful day with sunshine, blue skies and no wind. This gave completely the wrong impression to the visitors who obviously thought those conditions were normal. F2MA [a French station] was heard calling 'CQ South Pole & Antarctica' on15 metres CW but no reply was received to calls from VP8HF. There was still no contact with VK or ZL.

18 March was a very busy day with plenty of activity from the surveyors and the film unit. A sequence was required of the communications set-up and as the cameras could not get inside the radio tent, the equipment was set up outside in exactly the same positions. That evening the camp was informed that there was a shortage of helicopter fuel and flying was going to be severely restricted. They wanted to lift off all unnecessary stores and personnel the next morning so that they could more easily work out the amount of fuel they had left to play around with. On the morning of the lift-off of the 'unnecessaries' the weather was very poor, with visibility down to about 200 yards. Skeds [planned radio contact] with the ship were arranged for every half hour until 1100 when normal sked times were resumed. The helicopter eventually arrived at 1830 and completed the lift-off. The only item of Naval radio now left was the 62 set plus the 36ft whip, batteries and battery charger.

Conditions were atrocious on 20 metres and 15 metres. Europeans could be heard all day on 15 metres but it wasn't until 1507 GMT that the first QSO was made with G3FKM, and [in the next] three and a half hours only 20 QSOs had been made. The band was absolutely dead for the rest of the night. On 40 metres G2DC could not be contacted and the only QSOs made were with VP8GQ and KC4USK.

#### To be Continued

# WHAT IS SATELLITE RADIO?

#### Jeremy Laukkonen



Satellite radio has been around for a long time, but the technology still isn't as widely used or understood as traditional radio. While satellite radio technology does share some similarities with both satellite television and terrestrial radio, there are also important differences.

The basic formatting of satellite radio is identical to terrestrial radio broadcasts, but most of the stations are presented without commercial interruptions. This is due to the fact that satellite radio is subscription-based, just like cable and satellite television. Satellite radio also requires specialized equipment just like satellite television.

The main benefit of satellite radio is that the signal is available over a much broader geographical area than any one terrestrial radio station could possibly cover. A handful of satellites are capable of blanketing an entire continent, and each satellite radio service provides the same set of stations and programs to its entire coverage area.

### Satellite Radio in North America

In the North American market, there are two satellite radio options: Sirius and XM. However, both of these services are operated by the same company. While Sirius and XM used to be two separate entities, they joined forces in 2008 when XM Radio was purchased by Sirius. Since Sirius and XM used different technology at the time, both services remained available. At its inception, XM was broadcast from two geostationary satellites that reached the United States, Canada, and parts of northern Mexico. Sirius used three satellites, but they were in highly elliptical geosynchronous orbits that provided coverage to both North and South America. The difference in satellite orbits also affected the quality of coverage. Since the Sirius signal originated from a higher angle in Canada and the northern United States, the signal was stronger in cities that had a lot of tall buildings. However, the Sirius signal was also more likely to cut off in tunnels than the XM signal.

#### The Rise of SiriusXM

Sirius, XM, and SiriusXM all share the same programming packages due to the merger, but the use of different satellite technology when there were two separate companies continued to complicate matters after the merger. So if you're interested in getting satellite radio in North America, it's important to sign up for the plan that will actually work with your radio.

### Satellite Radio in Your Car

There were about 30 million satellite radio subscribers in the United States in 2016, which represents less than 20 percent of the households in the country. However, since some households have more than one satellite radio subscription, the actual adoption rate is most likely lower than that.

A driving force behind satellite radio has been the automotive industry. Both Sirius and XM have pushed automakers to include satellite radio in their vehicles, and most OEMs have at least one vehicle that offers one service or the other. Some new vehicles also come with a pre-paid subscription to Sirius or XM, which is a great way to try one of the services out.

Since satellite radio subscriptions are tied to individual receivers, both Sirius and XM offer portable receivers that a subscriber can easily carry from one place to another. These portable receivers are designed to fit into docking stations that provide power and speakers, but many of them are also compatible with specialized head units.

If you spend a lot of time in your car, a head unit that has a built-in satellite radio tuner can provide an excellent, unbroken source of entertainment on the road. However, a portable receiver unit allows you to take that same entertainment into your home or workplace. In fact, there are a few viable ways to get satellite radio in your car.

### Satellite Radio in Your Home, Office, or Anywhere Else

Getting satellite radio in your car is pretty easy. It used to be harder to listen elsewhere, but that is no longer the case. Portable receivers were the first option that emerged since they allowed you to plug the same receiver unit into your car, your home stereo, or even a portable boombox type setup.

Sirius and XM radio both offer streaming options as well, which means you don't actually need a receiver to listen to satellite radio outside your car. With the right subscription and an app from SiriusXM, you can stream satellite radio on your computer, your tablet, or even your phone.

### Satellite Radio Elsewhere in the World

Satellite radio is used for other purposes in different parts of the world. In some parts of Europe, terrestrial FM are simulcast over satellite broadcasts. There are also plans for a subscription-based service that will provide radio programming, video, and other rich media content to portable devices and head units in cars. Until 2009, there was also a service called WorldSpace that provided subscription-based satellite radio programming to parts of Europe, Asia, and Africa. However, that service provider filed for bankruptcy in 2008. The service provider has reorganized under the name 1worldspace, but it's unclear whether the subscription service will return.

# AMATEUR SATELLITE UPDATE

### China to Launch Two Amateur Radio Satellites in April

Two new Chinese satellites with Amateur Radio payloads are planned for an April 5 launch, CAMSAT has reported.

CAS-7A will carry H/T (21/29 MHz) and H/U (21/435 MHz) mode linear transponders, V/U linear and V/U FM transponders, a UHF CW telemetry beacon, UHF AX.25 4.8k/9.6k

baud GMSK telemetry, and 3-centimeter AX.25 1 Mbps GMSK image data transmission for an onboard camera.

CAS-7B is described as a 500-millimeter sphere spacecraft weighing 3 kilograms. It will carry a V/U transponder and a UHF CW telemetry beacon. — AMSAT News Service

### Ham Radio SSTV From The Space Station

The Inter-MAI amateur radio Slow Scan Television experiment in the Russian Service Module of the International Space Station is scheduled to be activated Jan 30 - Feb 1 on 145.800 MHz FM. It appears from the scheduling that the experiment will only be active during a couple of orbits that overfly Moscow instead of a continuous operation. Rough time periods of activation appear to fall between the hours of 13:00 – 19:00 UTC.


amsat-uk.org



There is high definition video feed from the live contact between **Kenilworth School and Sixth Form GB4KSN** and astronaut **Serena Auñón-Chancellor KG5TMT** onboard the ISS NA1SS on Friday, December 14, 2018

Amsat-UK





Radio Club on Baofeng

handheld



ukamsat.files

# **RNARS** Nets

# Mick Puttick G3LIK

The list is compiled by Mick Puttick G3LIK mick\_g3lik@ntlworld.com - 02392 255880 who must be informed of all changes.

UK         UTC         Frequency         NET         CONT           Daily         0001-0400         145.725         Midnight Nutters         M0W           Sun         0800         3.667         RNARS SSB net (news: 0830)         G3L           0930         3.715         IOM Net         GD3LSF (news)         G3L           1030         7.068/3.748         RNARS Northern SSB net         M6LV           1100         7020         RNARS CW net         GAT           Mon-Sat         1030-1330         3.7487.068         The Bubbly Rats Net         GX3WTP/ G0OKA/I           Mon         1400         3.575         QRS CW Net         G00/           1900         7.088 (sec)         2000)         GOG           1930         145.400 (S16)         RNARS Cornish net (Falmouth)         GOG           Tues         1600         7.068/3.740         Tuesday HQ Net         GB3I           Wed         1400         3.748         Stand Easy Net         M6LV           1900         7.028/3.528         RNARS CW Net         G3R           Wed         1400         3.748         Wednesday Net         G0V           1900         3.542         Scottish CW Net         G7?	/RU JK GD0SFI WO 'NI /G0GBI/ M0ZAE CV
Sun         0800         3.667         RNARS SSB net (news: 0830)         G3L           0930         3.715         IOM Net         GD3LSF ( 0B30)           1030         7.068/3.748         RNARS Northern SSB net         M6LV           1100         7020         RNARS CW net         GAT           Mon-Sat         1030-1330         3.748/7.068         The Bubbly Rats Net         GX3WTP/ GOKA/I           Mon         1400         3.575         QRS CW Net         G0V           1900         3.748 Pri)         N.W. SSB Net (News: 2000)         GOG           1930         145.400 (S16)         RNARS Cornish net (Falmouth)         GOG           1900         7.088/3.740         Tuesday HQ Net         GB3I           1900         7.028/3.528         RNARS CW Net         G3R           Wed         1400         3.748         Stand Easy Net         M6LV           1900         3.748         Stand Easy Net         M6LV           1900         3.748         Stand Easy Net         M6U           1900         3.748         Stand Easy Net         M6U           1900         3.748         Wednesday Net         GOV           Thurs         1900         3.542         Scottish CW	IK GD0SFI WO NI /G0GBI/ M0ZAE CV
1030         7.068/3.748         RNARS Northern SSB net         M6LV           1100         7020         RNARS CW net         G4T           Mon-Sat         1030-1330         3.748/7.068         The Bubbly Rats Net         GX3WTP/ G0OKA/I           Mon         1400         3.575         QRS CW Net         G0/4           1900         3.748 Pri)         N.W. SSB Net (News: 2000)         G0/6           1930         145.400 (S16)         RNARS Cornish net (Falmouth)         G0/6           Tues         1600         7.068/3.740         Tuesday HQ Net         GB31           900         3.748         Stand Easy Net         M6LV           1900         3.748         Stand Easy Net         G0/7           Wed         1400         3.748         Stand Easy Net         G0/7           Wed         1400         3.748         Stand Easy Net         G0/7           1900         3.748         Scottish CW Net         G3/7           Wed         1400         3.542         Scottish CW Net         G0/7           2000 GMT         1.835         RNARS Som CW Net         G0/7         G0/7           2000 GMT         1.835         RNARS Scottish 2m Net         G0/7         G0/7	WO NI /GOGBI/ MOZAE CV
1100         7020         RNARS CW net         G4T           Mon-Sat         1030-1330         3.7487.068         The Bubbly Rats Net         GX3WTP/ G0OKA/I           Mon         1400         3.575         QRS CW Net         G0// G0// G0// 2000)         G0// G0G           1900         3.748 Pri)         N.W. SSB Net (News: 2000)         G0G           1900         3.748 Pri)         N.W. SSB Net (News: 2000)         G0G           1930         145.400 (S16)         RNARS Cornish net (Falmouth)         G0G           Tues         1600         7.068/3.740         Tuesday HQ Net         GB3I           1900         7.028/3.528         RNARS CW Net         G3R           Wed         1400         3.748         Stand Easy Net         M6LV           1900         3.748         Wednesday Net         G0V           Thurs         1900         3.542         Scottish CW Net         ??           2000 GMT         1.835         RNARS Top Band CW Net         G0V           2000         145.575 (S23)         RNARS Scottish 2m Net         GM//           Sat         0800         3.748         G0DLH Memorial Net         G0V           DX         GMT         Frequency         Net         Cont	NI /GOGBI/ MOZAE CV
1100         7020         RNARS CW net         G4T           Mon-Sat         1030-1330         3.7487.068         The Bubbly Rats Net         GX3WTP/ G0OKA/I           Mon         1400         3.575         QRS CW Net         G0// G0// G0// 2000)         G0// G0G           1900         3.748 Pri)         N.W. SSB Net (News: 2000)         G0G           1900         3.748 Pri)         N.W. SSB Net (News: 2000)         G0G           1930         145.400 (S16)         RNARS Cornish net (Falmouth)         G0G           Tues         1600         7.068/3.740         Tuesday HQ Net         GB3I           1900         7.028/3.528         RNARS CW Net         G3R           Wed         1400         3.748         Stand Easy Net         M6LV           1900         3.748         Wednesday Net         G0V           Thurs         1900         3.542         Scottish CW Net         ??           2000 GMT         1.835         RNARS Top Band CW Net         G0V           2000         145.575 (S23)         RNARS Scottish 2m Net         GM//           Sat         0800         3.748         G0DLH Memorial Net         G0V           DX         GMT         Frequency         Net         Cont	/G0GBI/ M0ZAE CV
Mon-Sat         1030-1330         3.7487.068         The Bubbly Rats Net         G00KA/f           Mon         1400         3.575         QRS CW Net         G00K           1900         3.748 Pri)         N.W. SSB Net (News:         G0G           1900         3.748 Pri)         N.W. SSB Net (News:         G0G           1900         145.400 (S16)         RNARS Cornish net (Falmouth)         G0G           Tues         1600         7.068/3.740         Tuesday HQ Net         GB3I           1900         7.028/3.528         RNARS CW Net         G3R           Wed         1400         3.748         Stand Easy Net         M6LV           1900         3.748         Wednesday Net         G0V           1900         3.748         Wednesday Net         G0V           1900         3.542         Scottish CW Net         ??'           2000 GMT         1.835         RNARS Top Band CW Net         G0V           2000         145.575 (S23)         RNARS Som CW Net         SM3A           Sat         0800         3.748         G0DLH Memorial Net         G0V           DX         GMT         Frequency         Net         Cont           0800         7.015/30555 <td< td=""><td>M0ZAE CV</td></td<>	M0ZAE CV
1900         3.748 Pri) 7.088 (sec)         N.W. SSB Net (News: 2000)         GOG           1930         145.400 (S16)         RNARS Cornish net (Falmouth)         GOG           Tues         1600         7.068/3.740         Tuesday HQ Net         GB3I           1900         7.028/3.528         RNARS CW Net         G3R           Wed         1400         3.748         Stand Easy Net         M6LV           1900         3.748         Wednesday Net         G0V           1900         3.748         Wednesday Net         G0V           1900         3.748         Wednesday Net         G0V           2000 GMT         1.835         RNARS Top Band CW Net         G0V           2000         145.575 (S23)         RNARS Scottish 2m Net         GMOK           Fri         1600         10.118         RNARS 30m CW Net         SMAR           Sat         0800         3.748         GODLH Memorial Net         GOV           DX         GMT         Frequency         Net         Cont           Max         0800         7.015/30555         MARAC CW         PA3EBA/F           Sun         1430         21.41/14.329         RNARS DX         WA1HMW/           1800         Ec	-
1900         7.088 (sec)         2000         G0G           1930         145.400 (S16)         RNARS Cornish net (Falmouth)         G0G           Tues         1600         7.068/3.740         Tuesday HQ Net         GB3I           1900         7.028/3.528         RNARS CW Net         G3R           Wed         1400         3.748         Stand Easy Net         M6LV           1900         3.748         Wednesday Net         G0V           1900         3.748         Wednesday Net         G0V           Thurs         1900         3.542         Scottish CW Net         ??'           2000 GMT         1.835         RNARS Top Band CW Net         G0VHV           2000         145.575 (S23)         RNARS Scottish 2m Net         GM0K           Fri         1600         10.118         RNARS 30m CW Net         SM3A           Sat         0800         3.748         G0DLH Memorial Net         G0V           DX         GMT         Frequency         Net         Cont           Max         0800         7.015/30555         MARAC CW         PA3EBA/F           Sun         1430         21.41/14.329         RNARS DX         WA1HMW/           1800         Echolin	
1930         145.400 (S16)         (Falmouth)         G0G           Tues         1600         7.068/3.740         Tuesday HQ Net         GB3           1900         7.028/3.528         RNARS CW Net         G3R           Wed         1400         3.748         Stand Easy Net         M6LV           1900         3.748         Wednesday Net         G0V           1900         3.748         Wednesday Net         G0V           1900         3.748         Wednesday Net         G0V           1900         3.542         Scottish CW Net         ??           2000 GMT         1.835         RNARS Top Band CW Net         G0CHV/d           2000         145.575 (S23)         RNARS Scottish 2m Net         GMOK           Fri         1600         10.118         RNARS 30m CW Net         SM3A           Sat         0800         3.748         G0DLH Memorial Net         G0V           DX         GMT         Frequency         Net         Cont           0800         7.015/30555         MARAC CW         PA3EBA/F           Sun         1430         21.41/14.329         RNARS DX         WA1HMW/           1800         Echolink         Echolink         VE3OZN /	iRI
1900         7.028/3.528         RNARS CW Net         G3R           Wed         1400         3.748         Stand Easy Net         M6LV           1900         3.748         Wednesday Net         G0V           Thurs         1900         3.542         Scottish CW Net         ??'           2000 GMT         1.835         RNARS Top Band CW Net         G0CHV/d           2000         145.575 (S23)         RNARS Scottish 2m Net         GMOK           Fri         1600         10.118         RNARS 30m CW Net         SM3A           Sat         0800         3.748         GODLH Memorial Net         GOV           DX         GMT         Frequency         Net         Cont           MARAC CW         PA3EBA/F         MARAS DX         WA1HMW/           1430         21.41/14.329         RNARS DX         WA1HMW/           1800         Echolink         Echolink         VE3OZN /           1900         14.33         N American         WA1H	RY
Wed         1400         3.748         Stand Easy Net         M6LV           1900         3.748         Wednesday Net         GOV           Thurs         1900         3.542         Scottish CW Net         ??'           2000 GMT         1.835         RNARS Top Band CW Net         GOV           2000         145.575 (S23)         RNARS Scottish 2m Net         GMOK           Fri         1600         10.118         RNARS 30m CW Net         SMAR           Sat         0800         3.748         GODLH Memorial Net         GOV           DX         GMT         Frequency         Net         Cont           MARAC CW         PA3EBA/F         MARAS DX         WA1HMW/           1430         21.41/14.329         RNARS DX         WA1HMW/           1800         Echolink         Echolink         VE3OZN /           1900         14.33         N American         WA1H	RN
1900         3.748         Wednesday Net         GOV           Thurs         1900         3.542         Scottish CW Net         ??'           2000 GMT         1.835         RNARS Top Band CW Net         GOCHVA           2000         145.575 (S23)         RNARS Scottish 2m Net         GMOK           Fri         1600         10.118         RNARS 30m CW Net         SMAR           Sat         0800         3.748         GODLH Memorial Net         GOV           DX         GMT         Frequency         Net         Cont           0800         7.015/30555         MARAC CW         PA3EBA/F           Sun         1430         21.41/14.329         RNARS DX         WA1HMW/           1800         Echolink         Echolink         VE3OZN /           1900         14.33         N American         WA1H	FH
Thurs         1900         3.542         Scottish CW Net         ??'           2000 GMT         1.835         RNARS Top Band CW Net         G0CHV/d           2000         145.575 (S23)         RNARS Scottish 2m Net         GMOK           Fri         1600         10.118         RNARS 30m CW Net         SMAR           Sat         0800         3.748         G0DLH Memorial Net         G0V           DX         GMT         Frequency         Net         Cont           0800         7.015/30555         MARAC CW         PA3EBA/F           Sun         1430         21.41/14.329         RNARS DX         WA1HMW/           1800         Echolink         Echolink         VE3OZN /           1900         14.33         N American         WA1H	NO
2000 GMT         1.835         RNARS Top Band CW Net         G0CHV/d           2000         145.575 (S23)         RNARS Scottish 2m Net         GMOK           Fri         1600         10.118         RNARS 30m CW Net         SMAR           Sat         0800         3.748         GODLH Memorial Net         GOV           DX         GMT         Frequency         Net         Cont           0800         7.015/30555         MARAC CW         PA3EBA/F           Sun         1430         21.41/14.329         RNARS DX         WA1HMW/           1800         Echolink         Echolink         VE3OZN /           1900         14.33         N American         WA1H	/IX
2000 GMT         1.835         RNARS Top Band CW Net         G0CHV/d           2000         145.575 (S23)         RNARS Scottish 2m Net         GMOK           Fri         1600         10.118         RNARS 30m CW Net         SMAR           Sat         0800         3.748         GODLH Memorial Net         GOV           DX         GMT         Frequency         Net         Cont           0800         7.015/30555         MARAC CW         PA3EBA/F           Sun         1430         21.41/14.329         RNARS DX         WA1HMW/           1800         Echolink         Echolink         VE3OZN /           1900         14.33         N American         WA1H	?
2000         145.575 (S23)         RNARS Scottish 2m Net         GM0K           Fri         1600         10.118         RNARS 30m CW Net         SM3A           Sat         0800         3.748         G0DLH Memorial Net         G0V           DX         GMT         Frequency         Net         Cont           0800         7.015/30555         MARAC CW         PA3EBA/F           Sun         1430         21.41/14.329         RNARS DX         WA1HMW/ W1U           1800         Echolink         Echolink         VE3OZN / VA1H	G4KJD
Fri         1600         10.118         RNARS 30m CW Net         SM3A           Sat         0800         3.748         G0DLH Memorial Net         G0V           DX         GMT         Frequency         Net         Cont           0800         7.015/30555         MARAC CW         PA3EBA/F           1430         21.41/14.329         RNARS DX         WA1HMW/ W1U           1800         Echolink         Echolink         VE3OZN / WA1H           1900         14.33         N American         WA1H	
Sat         0800         3.748         G0DLH Memorial Net         G0V           DX         GMT         Frequency         Net         Cont           0800         7.015/30555         MARAC CW         PA3EBA/F           Sun         1430         21.41/14.329         RNARS DX         WA1HMW/ W1U           1800         Echolink         Echolink         VE3OZN / VA1H           1900         14.33         N American         WA1H	
DX         GMT         Frequency         Net         Cont           0800         7.015/30555         MARAC CW         PA3EBA/F           Sun         1430         21.41/14.329         RNARS DX         WA1HMW/ W1U           1800         Echolink         Echolink         VE3OZN / WA1H           1900         14.33         N American         WA1H	
0800         7.015/30555         MARAC CW         PA3EBA/F           Sun         1430         21.41/14.329         RNARS DX         WA1HMW/ W1U           1800         Echolink         Echolink         VE3OZN / N American	
Sun         1430         21.41/14.329         RNARS DX         W1U           1800         Echolink         Echolink         VE30ZN /           1900         14.33         N American         WA1H	
1900 14.33 N American WA1H	
	/ K8BBT
Mon 0930 3.615 VK SSB VK1RAN/\	IMW
	√K2RAN
0118-0618 7.02 VKCW VK4R	RAN
0148-0648 10.118 VK CW VK4R	RAN
Wed 0800 3.62 ZL SSB ZL1B	BSA
0930 7.02 VK SSB VK5R	
0945 7.09 VK SSB VK1RAN/\	RAN
Thur         1430         21.41/14.329         RNARS DX         WA1HMW/ W1U	
0400 7.09 VK SSB VK2C	VK2RAN /GD0SFI/
1330 7.02 VK CW VK2C	VK2RAN /GD0SFI/ ISN
Sat 1400 7.09 VK SSB VK2C	VK2RAN /GD0SFI/ ISN CCV
1430 21.41/14.329 RNARS DX WA1HMW/	VK2RAN /GD0SFI/ /SN CCV CCV
RNARS SCENE OF ACTIVITY	VK2RAN /GDOSFI/ ISN CCV CCV CCV CCV /GDOSFI/
FM 145.40 FM	VK2RAN /GD0SFI/ ISN CCV CCV CCV CCV /GD0SFI/
CW         1.824         3.52         7.02         10.118         14.052         18.087         21.052         24.897	VK2RAN /GD0SFI/ ISN CCV CCV CCV CCV /GD0SFI/
SSB         1.965         3.66         3.74         7.088         14.294         14.335         18.15         21.36	VK2RAN /GD0SFI/ ISN CCV CCV CCV CCV /GD0SFI/

# **RNARS COMMODITIES**

Doug Bowen GØMIU

Item	Price
Body Warmer, embroidered with the new RNARS	
logo, your name and callsign.	£30-00
Colour: Black only	P&P £4-00
Sizes: S to XXXL	
Polo shirt, embroidered with new RNARS logo,	
your name and callsign.	£16-00
Colour: Navy only	P&P £4-00
Sizes: S to XXXL	
Sweatshirt, embroidered with the new RNARS	
logo, your name and callsign.	£16.00
Colour: Navy only	P&P £4-00
Sizes: S to XXXL	
Fleece jacket, embroidered with new RNARS logo,	
your name and callsign	£21-00
Colour: Navy only	P&P £4-00
Sizes: S to XXXL	
Gold blazer badge with	£10-00
new RNARS logo	P&P £2-00
Lapel badge with new RNARS logo	£2-00
Laper badge with new KNAKS logo	P&P £1-00
RNARS Log Book	£4-00
	P&P £3-00
Cap with RNARS (new) logo	£10.00
	P&P £4.00

Size in inches:

Small 36-38 Extra Large 42-44 4 Extra Large 48-50

Medium 38-40 2 Extra Large 44-46 3 Extra Large 46-48

Large 40-42



A copy of the Order Form can be downloaded from the Commodities page (http://www.rnars.org.uk/Commodities.html) .

# **ORDER FORM**

**RNARS**| Commodities

PLEASE write clearly and use block CAPITALS

# Photocopies of this form are accepted

Call-sign   RNARS No:	 
Name:	 
Address:	 
Post Code:	 
Telephone:	 
Email:	 

Advisable to check before ordering as to availability in your size

Item Description	Size	Colour	Qty	Price	P&P	Sub Total
Total Payment £ Enclose cheque payable to: <i>Royal Naval Amateur Radio Society</i>						

### Overseas members, please add £5 to cover additional postage.

Send orders to: Doug Bowen GØMIU 14 Braemar Road, Gosport, PO13 0YA E-mail: g0miudoug@btinternet.com

Please allow fourteen days for delivery and while these prices are correct when going to press, prices do vary and are subject to change

# **RAFARS & RSARS Nets**

RAFARS	Time	Freq	Control	
Daily	1100 A	3.71	GØSYF GI4SAM	
Daily	1830 A	3.71	G3HWQ MØRGI	
Monday	1900 A	3.7	G3PSG GØBIA	
	0730 A	14.27		
Tuesday	1400 A	7.015	G4IYC	
	1900 A	3.567		
Wednesday	1500 Z	14.29	2	
	1530 Z	21.29	?	
Thursday	1830 Z	14.17	ZC4RAF	
Friday	0730 A	14.055	CW Net	
Sunday	0900 Z	5.403	?	
First Monday of	1000 A	3.71	?	
the month		_	-	
RSARS Nets	Time	Freq	Control	
Monday - Friday	1000 A	7.17	GW3KJW M3VRB	
Monday	1830 A	3.585	GM3KHH (RTTY)	
Tuesday	1400 A	7.17	MØOIC	
Tuesday	1600 Z	14.18	G4BXQ	
	0600 Z	14.143	Various	
Wednesday	1030 Z	3.615	?	
weunesuay	1830 A	3.565	GM3KHH	
	2030 A	1.946	2EØBDS	
Thursday	1400 A	7.17	GØRGB	
Thursday	1800 A	3.743	G6NHY	
	1830 A	3.583	GM3KHH (PSK31)	
Friday	1830 A	3.565	High speed CW	
	2000 Z	14.055	CW	
Saturday	0600 Z	14.143	SSB	
Sunday	1000 A	3.565	G3JRY (Slow speed CW)	
	1100 A	7.17	GW4XKE	
	1100 A	3.745	GM4FOZ	
Joint Service Net	Time	Freq	Control	
Sunday	0900 A	5.4035	G3RAF	
Tuesday	1900 A	5.4035	G3RAF	
Daily 24/7	DMR-TG23527	DMR TG23527		





**HMS BORDERER - FIRST OF THE BRAVE BOATS** 

